
APPLICATION NOTE



BRASSICACEAEPOLLEN VIABILITY AND POLLEN DEVELOPMENT


Pollen viability and development play a crucial role in breeding and seed production processes, for the development of new lines and quality improvement in Brassicaceaes. With the Amphasys Impedance Flow Cytometer (IFC) pollen stages and many other cells can be individually analyzed in the field, greenhouse or laboratory. Amphasys protocols enable quick and accurate pollen quality control and comparisons between samples in order to identify the best material for breeding development, DH-protocols, pollination and to optimize storage procedures. Use your measurement results to improve your processes!

Straightforward 3-Step Workflow




BRASSICACEAE - POLLEN VIABILITY

Pollen viability is a key factor for successful pollination and influenced by many factors, such as temperature, humidity and use of pesticides. Pollen can be mechanically extracted from anthers by squashing, or shed pollen can be suspended directly in measurement buffer.



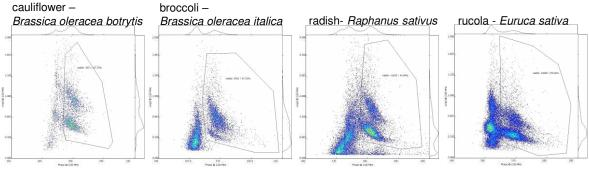
AmphaZ32 Impedance Flow Cytometer

- Rapid
- Accurate
- Reproducible
- Label-free
- Portable for on-site analysis



Takeaways

- Control and selection of right pollen developmental stages for breeding, DH production
- Very precise quantification of pollen viability and identification of high quality pollen samples,
- Optimized timing of pollen harvest
- · Very high repeatability
- Measurement of the pollen of one flower at 1 or 2 MHz and optionally at 12 MHz frequency.
- Use of an old flower to gate non-viable population.
- Brassicaceae flowers include anthers of various pollen development stages.
- Crush a flower bud, anthers or freshly collected pollen sample in AF7 buffer for mature pollen or AF3 for microspores
- Filtration using a 50 μm filter into a FACS tube
- · Dilution with AF7 resp. AF3



BROCCOLI - BRASSICA OLERACEA ITALICA DEVELOPMENTAL STAGES



